# Too Long at the Fair: Time to retire the US/Emerging Markets barbell for a while

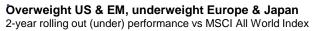
**Summary**. I have recommended since 2009 that equity investors overweight the US and Emerging Markets, and underweight Europe and Japan. The excess returns from such a strategy when applied to regional MSCI equity indexes have been enormous over that time frame. However, the time has come to retire the barbell for a while. I stayed too long at the fair, and should have made this recommendation a few months ago when Europe was trading at a record 35% P/E discount to the US. A modestly brighter picture in Japan relative to China is another reason why it's time to put the barbell aside for now.

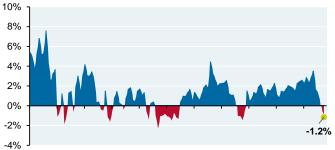
[1] The barbell's amazing run. The barbell's performance since 1988 is shown in the first two charts using both a three-year and two-year performance horizon. Before its underperformance this year, the barbell had a remarkable streak<sup>1</sup>. In other words, the -120 bps of barbell underperformance over the last two years is small relative to the consistency and magnitude of prior barbell outperformance. Note that the worst period for the barbell was the golden era for Europe in 2005-2007; more on that below.





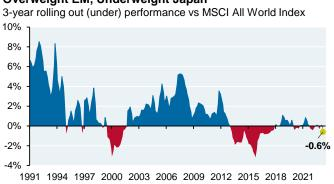
1991 1994 1997 2000 2003 2006 2009 2012 2015 2018 2021 Source: Bloomberg, JPMAM. May 2023. All equity portfolio, rebalanced quarterly. O/W US by 10%; U/W EUR by -10%; U/W JPN by -5%; O/W EM by 5%. Assumes no currency hedging.





1991 1994 1997 2000 2003 2006 2009 2012 2015 2018 2021 Source: Bloomberg, JPMAM. May 2023. All equity portfolio, rebalanced quarterly. O/W US by 10%; U/W EUR by -10%; U/W JPN by -5%; O/W EM by 5%. Assumes no currency hedging.

Most of the barbell outperformance since 2009 is due to US outperformance vs Europe, rather than Emerging Markets outperformance vs Japan. As shown below, the impact of overweighting Emerging Markets vs Japan was split between positive results from 2009 to 2013, underperformance from 2014 to 2019 and no material impact since 2019.



## Overweight EM, Underweight Japan

1991 1994 1997 2000 2003 2006 2009 2012 2015 2018 2021 Source: Bloomberg, JPMAM. May 2023. All equity portfolio, rebalanced quarterly. U/W JPN by -5%; O/W EM by 5%. Assumes no currency hedging.

# US dollar appreciation through Q3 2022



<sup>1</sup> Professor Elroy Dimson estimates that US equities outperformed non-US markets by ~2% per year from 1900 to 2021, which translates into very large cumulative excess returns. For most of this period, higher dividends explained the difference; since 1990, higher US valuations has been the dominant factor. Jack Bogle argues that excess US returns are not random and reflect US exceptionalism with respect to deeper markets and rule of law.

INVESTMENT PRODUCTS ARE: • NOT FDIC INSURED • NOT A DEPOSIT OR OTHER OBLIGATION OF, OR GUARANTEED BY, JPMORGAN CHASE BANK, N.A. OR ANY OF ITS AFFILIATES • SUBJECT TO INVESTMENT RISKS, INCLUDING POSSIBLE LOSS OF THE PRINCIPAL AMOUNT INVESTED [2] Why the US outperformed Europe since 2009. The next chart decomposes reasons for US outperformance vs Europe over this period. The 5 largest factors: outperformance of the US dollar vs the Euro (illustrated in the chart above); the benefit of US sector weights which are larger in Tech and lower in Financials, Energy, Industrials and Staples; and the outperformance of US tech stocks, consumer discretionary and financials vs their European counterparts. These factors explain almost all US outperformance since 2009; only 7% of the outperformance is unaccounted for.

# Decomposition of US equity outperformance vs Europe since 2009

Total return index (100 = Dec 2009)



# **MSCIUS** v. Within sector: US financials outperform European financials iv. Within sector: US cons. disc. outperforms European cons. disc. iii. Within sector: US tech outperforms European tech ii. Sector weight differences: US O/W tech, Europe O/W financials, industrials & staples i. Currency: outperformance of US\$ vs EUR

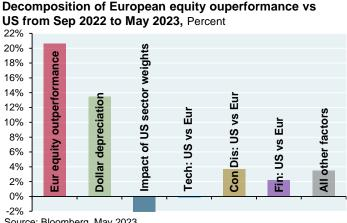
**MSCI Europe in US\$** 

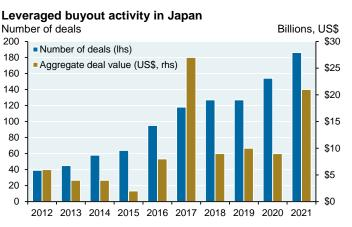
Source: Bloomberg. May 2023.

[3] What's been driving recent barbell underperformance. Since September 2022, Europe has outperformed the US by ~20%. As shown below, 2/3 of this outperformance is due simply to the decline in the dollar vs the Euro. As we wrote last time (see Archives), while we do not see the dollar's reserve currency status under serious threat, there's room for the dollar to decline due to its prior sharp rise vs other currencies.

What else explains Europe's outperformance? The other positive for Europe: outperformance of its Consumer Discretionary stocks vs US counterparts. The next largest factor: relative outperformance of EU financials, but it's small in the context of overall European outperformance. That gap may widen further given US regional bank commercial real estate exposure, which we wrote about on April 10. But I'm reluctant to base a long Europe strategy on the reported strength of its banks. The April 10 Eye on the Market also showed how Credit Suisse ranked at or near the top of EU bank statistics on capital, leverage, liquidity and funding ratios and still failed. Certain risks are just hard to capture in balance sheet ratios.

What explains Japan's 11% outperformance vs EM since last fall? One factor is a resurgence in M&A activity in Japan, which is unusual. Much of the recent rise comes from foreign investors, which is even rarer: Bain's acquisitions of Hitachi Metals for \$5.6 bn, Evident for \$3.1 bn and Gelato Pique for \$1.4 bn; KKR's acquisition of Hitachi Transport for \$5.2 bn; and the Fortress acquisition of Seven & i for \$1.8 bn. More on Japan below.

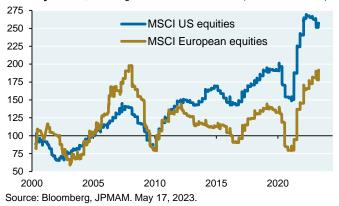




Source: Bloomberg, Preqin. October 2022.

[4] The 2005-2007 era is not a useful parallel for projecting another period of European outperformance. I've seen research citing Europe's earnings surge in 2005-2007 as a reason for being overweight Europe, since it could happen again as structural banking and energy constraints fade. But I don't buy that argument: Europe's earnings surge at the time was heavily influenced explosive bank lending that's unlikely to repeat itself. See the charts below: bank lending has picked up in Germany and to a lesser degree in France, but in Southern Europe it never recovered. Maybe there's some other rationale for projecting an earnings surge in Europe; the 2005-2007 period is not it.

Europe's earnings soared from 2005-2007; the US has led Eurozone bank lending to non-financial corporations the way since, Earnings before interest/taxes (100 = Dec 2004)



## Eurozone bank lending to households

Y/Y % change, adjusted for loan sales and securitizations



y/y % change, adjusted for loan sales and securitizations



# Source: ECB, JPMAM. May 2023.

## Eurozone bank lending

Y/Y % change, adjusted for loan sales and securitizations



Source: ECB, JPMAM. May 2023.

Source: ECB, JPMAM. May 2023.

[5] Given higher sector weights in staples, financials, energy and utilities, Europe is essentially a value investment. I should have paid more attention to just how cheap it got, particularly after the Euro had declined by 50% vs the US\$ since 2010. By September 2022, Europe's P/E multiple hit a post-2006<sup>2</sup> low relative to the US, as illustrated on the next page. While there were valid concerns at the time about Europe's energy situation, rising inflation and exposure to a shuttered China, investors were receiving an enormous discount for taking European equity exposure, and I should have paid more attention to that. Europe's outperformance is likely to have a ceiling since US companies typically generate higher returns on equity and higher returns on assets, as shown in the table below. But everything has a price, and a 35% P/E discount was apparently it. As things stand now, the discount is still large from an historical perspective.

<sup>&</sup>lt;sup>2</sup> Our European P/E charts start in 2006. Before 2006, IFRS accounting standards required European companies to amortize goodwill, and the amounts involved were at times substantial. As a result, pre-2006 P/E multiples for Europe are not comparable to post-2006 multiples, and can distort time series comparisons vs the US.

Access our 13<sup>th</sup> annual energy paper here

## May 23, 2023

Largest Europe P/E discount vs US in Q3 2022 Relative P/E discount based on forward earnings



Return on Assets: Higher in the US						
Country	Staples	Con Disc	Tech	Hcare	Comm Serv	Finan
US	7.1	5.3	10.4	6.4	4.1	1.0
Europe	5.1	4.6	8.0	6.9	3.1	0.4
Japan	3.3	3.2	7.0	5.3	1.5	0.2
Return on Equity: Higher in the US						
		Return	on Equity	: Higher ir	the US	
Country	Staples	Return Con Disc	on Equity Tech	Higher ir Hcare	the US Comm Serv	Finan
Country US	Staples 24.4	Con			Comm	Finan 10.3
		Con Disc	Tech	Hcare	Comm Serv	

<sup>2006 2008 2010 2012 2014 2016 2018 2020 2022</sup> Source: Bloomberg, Datastream, JPMAM. May 16, 2023.

Source: Bloomberg, JPMAM. May 16, 2023.

**Wrapping up**. Since the valuation discount remains high, there might be some legs left in the anti-barbell trade. Another reason: **Japan looks interesting again** (see box), particularly relative to China which has risen to ~40% of the EM equity index and which still has a lot of problems. I wouldn't argue for a *reverse* barbell, which would overweight Europe and Japan; I don't have enough conviction in European equities for that, particularly with the ECB having more tightening to do. I also think that the US debt ceiling will be raised, one way or another<sup>3</sup>. **But I do think that the barbell's best days are behind it for a while, and believe that investors should proceed with more regional balance in global equity portfolios**.

# Japanese equities may benefit from the following catalysts:

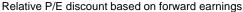
- Japanese equities trade at 25%-30% P/E discount to US, as they have since 2016
- Record increase in stock buybacks driven by corporate governance reforms (i.e., Sony spinoff/buyback)
- Governance reforms: [a] ~50% of companies trade below book value and must outline a plan to maximize shareholder value and comply with shareholder, liquidity and outside director reforms; [b] 10%-20% of companies do not comply with cross-holding and free float criteria and must remedy or face delisting
- Half of Japanese companies have positive net cash positions vs <20% in the US/Europe</li>
- Very low positioning in Japanese equities by non-Japanese investors
- A recent surge in non-Japanese LBO activity in Japan, which is extremely rare (discussed earlier)
- Lower wage pressures than US/Europe, COVID supply chain pressures easing
- Earnings expected to be flat vs contractions in the US and Europe
- The lowest real effective exchange rate in Japan in 50 years according to CEIC; the Yen has also depreciated by 30% vs the Chinese RMB, which is relevant since Japan now exports more to China than to the US See charts below

<sup>&</sup>lt;sup>3</sup> Yellen says it would be a calamity not to raise the debt ceiling. I wonder how she would describe the charts in our Jan 24 piece on inflation adjusted debt per capita since 1790, and on the collapse in discretionary spending due to rising entitlements. Those look like calamities too.

Access our 13<sup>th</sup> annual energy paper <u>here</u>

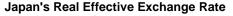
#### May 23, 2023

## Japan P/E discount vs US





2006 2008 2010 2012 2014 2016 2018 2020 2022 Source: Datastream, JPMAM. Apr 28, 2023. Note: 30-day smooth.





1970 1975 1980 1985 1990 1995 2000 2005 2010 2015 2020 Source: CEIC. April 2023.

# Eye on the Market Archives, 2023

# **American Gothic**

January 24, 2023

The Federal debt and how the Visigoths may try to break the system if no one fixes it.

# **Winter Heating**

The large language model battles begin: a look at the future of web search, conventional wisdom machines, hallucinating bears in space, some early application successes and how far they still are from humans in the realm of real intelligence.

February 21, 2023

## Silicon Valley Bank failure

## March 10, 2023

One of these things is not like the other, and that thing is Silicon Valley Bank.

## 13<sup>th</sup> annual energy paper

# March 28, 2023

Renewables are growing but don't always behave the way you want them to. This year's topics include the impact of rising clean energy investment and new energy bills, how grid decarbonization is outpacing electrification, the long-term oil demand outlook, the flawed concept of levelized cost when applied to wind and solar power, the scramble for critical minerals, the improving economics of energy storage and heat pumps, the transmission quagmire, energy from municipal waste, carbon sequestration, the Russia-China energy partnership, methane tracking and some futuristic energy ideas that you can just ignore, for now.

# Frankenstein's Monster

# April 10, 2023

Banking system deposits and the unintended fallout from the Fed's monetary experiment; commercial real estate, regional banks and the COVID occupancy shock; the wipeout of Credit Suisse contingent capital securities; a market and economic update; and an update on San Francisco, which has experienced the weakest post-COVID recovery of any major city in North America.

# Oh, the Places We Could Go!

# April 26, 2023

A recent article in the South China Morning Post was entitled "End of dollar dominance will also spell demise of US hegemony". Oh, the places we could go with that one! I will resist temptation and focus more narrowly on the question of the dollar as the world's reserve currency. We take a look at trade, foreign exchange, reserve investment, sloppy economics, gold, the impact of sanctions, money supply, the seeds of de-dollarization and the chart that everyone hates. To begin, some brief comments on the US business cycle and the chicken pox party in US regional banks.

#### Access our 13<sup>th</sup> annual energy paper here

#### **IMPORTANT INFORMATION**

This report uses rigorous security protocols for selected data sourced from Chase credit and debit card transactions to ensure all information is kept confidential and secure. All selected data is highly aggregated and all unique identifiable information, including names, account numbers, addresses, dates of birth, and Social Security Numbers, is removed from the data before the report's author receives it. The data in this report is not representative of Chase's overall credit and debit cardholder population.

The views, opinions and estimates expressed herein constitute Michael Cembalest's judgment based on current market conditions and are subject to change without notice. Information herein may differ from those expressed by other areas of J.P. Morgan. This information in no way constitutes J.P. Morgan Research and should not be treated as such.

The views contained herein are not to be taken as advice or a recommendation to buy or sell any investment in any jurisdiction, nor is it a commitment from J.P. Morgan or any of its subsidiaries to participate in any of the transactions mentioned herein. Any forecasts, figures, opinions or investment techniques and strategies set out are for information purposes only, based on certain assumptions and current market conditions and are subject to change without prior notice. All information presented herein is considered to be accurate at the time of production. This material does not contain sufficient information to support an investment decision and it should not be relied upon by you in evaluating the merits of investing in any securities or products. In addition, users should make an independent assessment of the legal, regulatory, tax, credit and accounting implications and determine, together with their own professional advisers, if any investment mentioned herein is believed to be suitable to their personal goals. Investors should ensure that they obtain all available relevant information before making any investment. It should be noted that investment involves risks, the value of investments and the income from them may fluctuate in accordance with market conditions and taxation agreements and investors may not get back the full amount invested. Both past performance and yields are not reliable indicators of current and future results.

Non-affiliated entities mentioned are for informational purposes only and should not be construed as an endorsement or sponsorship of J.P. Morgan Chase & Co. or its affiliates.

#### For J.P. Morgan Asset Management Clients:

J.P. Morgan Asset Management is the brand for the asset management business of JPMorgan Chase & Co. and its affiliates worldwide.

To the extent permitted by applicable law, we may record telephone calls and monitor electronic communications to comply with our legal and regulatory obligations and internal policies. Personal data will be collected, stored and processed by J.P. Morgan Asset Management in accordance with our privacy policies at <a href="https://am.jpmorgan.com/global/privacy">https://am.jpmorgan.com/global/privacy</a>.

#### ACCESSIBILITY

For U.S. only: If you are a person with a disability and need additional support in viewing the material, please call us at 1-800-343-1113 for assistance.

#### This communication is issued by the following entities:

In the United States, by J.P. Morgan Investment Management Inc. or J.P. Morgan Alternative Asset Management, Inc., both regulated by the Securities and Exchange Commission; in Latin America, for intended recipients' use only, by local J.P. Morgan entities, as the case may be.; in Canada, for institutional clients' use only, by JPMorgan Asset Management (Canada) Inc., which is a registered Portfolio Manager and Exempt Market Dealer in all Canadian provinces and territories except the Yukon and is also registered as an Investment Fund Manager in British Columbia, Ontario, Quebec and Newfoundland and Labrador. In the United Kingdom, by JPMorgan Asset Management (UK) Limited, which is authorized and regulated by the Financial Conduct Authority; in other European jurisdictions, by JPMorgan Asset Management (Europe) S.à r.I. In Asia Pacific ("APAC"), by the following issuing entities and in the respective jurisdictions in which they are primarily regulated: JPMorgan Asset Management (Asia Pacific) Limited, or JPMorgan Funds (Asia) Limited, or JPMorgan Asset Management (Singapore) Limited (Co. Reg. No. 197601586K), which this advertisement or publication has not been reviewed by the Monetary Authority of Singapore; JPMorgan Asset Management (Taiwan) Limited; JPMorgan Asset Management (Japan) Limited, which is a member of the Investment Trusts Association, Japan, the Japan Investment Advisers Association, Type II Financial Instruments Firms Association and the Japan Securities Dealers Association and is regulated by the Financial Services Agency (registration number "Kanto Local Finance Bureau (Financial Instruments Firm) No. 330"); in Australia, to wholesale clients only as defined in section 761A and 761G of the Corporations Act 2001 (Commonwealth), by JPMorgan Asset Management (Australia) Limited (ABN 55143832080) (AFSL 376919). For all other markets in APAC, to intended recipients only.

#### For J.P. Morgan Private Bank Clients:

#### ACCESSIBILITY

J.P. Morgan is committed to making our products and services accessible to meet the financial services needs of all our clients. Please direct any accessibility issues to the Private Bank Client Service Center at 1-866-265-1727.

#### LEGAL ENTITY, BRAND & REGULATORY INFORMATION

In the United States, bank deposit accounts and related services, such as checking, savings and bank lending, are offered by JPMorgan Chase Bank, N.A. Member FDIC.

JPMorgan Chase Bank, N.A. and its affiliates (collectively "JPMCB") offer investment products, which may include bank-managed investment accounts and custody, as part of its trust and fiduciary services. Other investment products and services, such as brokerage and advisory accounts, are offered through J.P. Morgan Securities LLC ("JPMS"), a member of <u>FINRA</u> and <u>SIPC</u>. Annuities are made available through Chase Insurance Agency, Inc. (CIA), a licensed insurance agency, doing business as Chase Insurance Agency Services, Inc. in Florida. JPMCB, JPMS and CIA are affiliated companies under the common control of JPM. Products not available in all states.

In Germany, this material is issued by J.P. Morgan SE, with its registered office at Taunustor 1 (TaunusTurm), 60310 Frankfurt am Main, Germany, authorized by the Bundesanstalt für Finanzdienstleistungsaufsicht (BaFin) and jointly supervised by the BaFin, the German Central Bank (Deutsche Bundesbank) and the European Central Bank (ECB). In Luxembourg, this material is issued by J.P. Morgan SE – Luxembourg Branch, with registered office at European Bank and Business Centre, 6 route de Treves, L-2633, Senningerberg, Luxembourg, authorized by the Bundesanstalt für Finanzdienstleistungsaufsicht (BaFin) and jointly supervised by the BaFin, the German Central Bank (ECB); J.P. Morgan SE – Luxembourg Branch, with registered office at European Bank and Business Centre, 6 route de Treves, L-2633, Senningerberg, Luxembourg, authorized by the Bundesanstalt für Finanzdienstleistungsaufsicht (BaFin) and jointly supervised by the BaFin, the German Central Bank (Deutsche Bundesbank) and the European Central Bank (ECB); J.P. Morgan SE – Luxembourg Branch is also supervised by the Commission de Surveillance du Secteur Financier (CSSF); registered under R.C.S Luxembourg B255938. In the United Kingdom, this material is issued by J.P. Morgan SE – London Branch, registered office at 25 Bank Street, Canary Wharf, London E14 5JP, authorized by the Bundesanstalt für Finanzdienstleistungsaufsicht (BaFin) and jointly supervised by the BaFin, the German Central Bank (Deutsche Bundesbank) and the European Central Bank (ECB); J.P. Morgan SE – London Branch is also supervised by the BaFin, the German Central Bank (Deutsche Bundesbank) and the European Central Bank (Deutsche Bundesbank) and the European Central Bank (ECB); J.P. Morgan SE – London Branch is also supervised by the BaFin, the German Central Bank (Deutsche Bundesbank) and the European Central Bank (ECB); J.P. Morgan SE – London Branch is also supervised by the Financial Conduct Authority and Prudential Regulation Authority. In Spain, this material is

#### Access our 13<sup>th</sup> annual energy paper here



distributed by J.P. Morgan SE, Sucursal en España, with registered office at Paseo de la Castellana, 31, 28046 Madrid, Spain, authorized by the Bundesanstalt für Finanzdienstleistungsaufsicht (BaFin) and jointly supervised by the BaFin, the German Central Bank (Deutsche Bundesbank) and the European Central Bank (ECB); J.P. Morgan SE, Sucursal en España is also supervised by the Spanish Securities Market Commission (CNMV); registered with Bank of Spain as a branch of J.P. Morgan SE under code 1567. In Italy, this material is distributed by J.P. Morgan SE – Milan Branch, with its registered office at Via Cordusio, n.3, Milan 20123, Italy, authorized by the Bundesanstalt für Finanzdienstleistungsaufsicht (BaFin) and jointly supervised by the BaFin, the German Central Bank (Deutsche Bundesbank) and the European Central Bank (ECB); J.P. Morgan SE – Milan Branch is also supervised by Bank of Italy and the Commissione Nazionale per le Società e la Borsa (CONSOB); registered with Bank of Italy as a branch of J.P. Morgan SE under code 8076; Milan Chamber of Commerce Registered Number: REA MI 2536325. In the Netherlands, this material is distributed by J.P. Morgan SE - Amsterdam Branch, with registered office at World Trade Centre, Tower B, Strawinskylaan 1135, 1077 XX, Amsterdam, The Netherlands, authorized by the Bundesanstalt für Finanzdienstleistungsaufsicht (BaFin) and jointly supervised by the BaFin, the German Central Bank (Deutsche Bundesbank) and the European Central Bank (ECB); J.P. Morgan SE – Amsterdam Branch is also supervised by De Nederlandsche Bank (DNB) and the Autoriteit Financiële Markten (AFM) in the Netherlands. Registered with the Kamer van Koophandel as a branch of J.P. Morgan SE under registration number 72610220. In Denmark, this material is distributed by J.P. Morgan SE – Copenhagen Branch, filial af J.P. Morgan SE, Tyskland, with registered office at Kalvebod Brygge 39-41, 1560 København V, Denmark, authorized by the Bundesanstalt für Finanzdienstleistungsaufsicht (BaFin) and jointly supervised by the BaFin, the German Central Bank (Deutsche Bundesbank) and the European Central Bank (ECB); J.P. Morgan SE – Copenhagen Branch, filial af J.P. Morgan SE, Tyskland is also supervised by Finanstilsynet (Danish FSA) and is registered with Finanstilsynet as a branch of J.P. Morgan SE under code 29010. In Sweden, this material is distributed by J.P. Morgan SE – Stockholm Bankfilial, with registered office at Hamngatan 15, Stockholm, 11147, Sweden, authorized by the Bundesanstalt für Finanzdienstleistungsaufsicht (BaFin) and jointly supervised by the BaFin, the German Central Bank (Deutsche Bundesbank) and the European Central Bank (ECB); J.P. Morgan SE - Stockholm Bankfilial is also supervised by Finansinspektionen (Swedish FSA); registered with Finansinspektionen as a branch of J.P. Morgan SE. In France, this material is distributed by JPMCB, Paris branch, which is regulated by the French banking authorities Autorité de Contrôle Prudentiel et de Résolution and Autorité des Marchés Financiers. In Switzerland, this material is distributed by J.P. Morgan (Suisse) SA, with registered address at rue de la Confédération, 8, 1211, Geneva, Switzerland, which is authorised and supervised by the Swiss Financial Market Supervisory Authority (FINMA), as a bank and a securities dealer in Switzerland. Please consult the following link to obtain information regarding J.P. Morgan's EMEA data protection policy: https://www.jpmorgan.com/privacy.

In **Hong Kong**, this material is distributed by **JPMCB**, **Hong Kong branch**. JPMCB, Hong Kong branch is regulated by the Hong Kong Monetary Authority and the Securities and Futures Commission of Hong Kong. In Hong Kong, we will cease to use your personal data for our marketing purposes without charge if you so request. In **Singapore**, this material is distributed by **JPMCB**, **Singapore branch**. JPMCB, Singapore branch is regulated by the Monetary Authority of Singapore. Dealing and advisory services and discretionary investment management services are provided to you by JPMCB, Hong Kong/Singapore branch (as notified to you). Banking and custody services are provided to you by JPMCB Singapore Branch. The contents of this document have not been reviewed by any regulatory authority in Hong Kong, Singapore or any other jurisdictions. You are advised to exercise caution in relation to this document. If you are in any doubt about any of the contents of this document, you should obtain independent professional advice. For materials which constitute product advertisement under the Securities and Futures Act and the Financial Advisers Act, this advertisement has not been reviewed by the Monetary Authority of Singapore. JPMorgan Chase Bank, N.A. is a national banking association chartered under the laws of the United States, and as a body corporate, its shareholder's liability is limited.

With respect to countries in Latin America, the distribution of this material may be restricted in certain jurisdictions. We may offer and/or sell to you securities or other financial instruments which may not be registered under, and are not the subject of a public offering under, the securities or other financial regulatory laws of your home country. Such securities or instruments are offered and/or sold to you on a private basis only. Any communication by us to you regarding such securities or instruments, including without limitation the delivery of a prospectus, term sheet or other offering document, is not intended by us as an offer to sell or a solicitation of an offer to buy any securities or instruments in any jurisdiction in which such an offer or a solicitation is unlawful. Furthermore, such securities or instruments may be subject to certain regulatory and/or contractual restrictions on subsequent transfer by you, and you are solely responsible for ascertaining and complying with such restrictions. To the extent this content makes reference to a fund, the Fund may not be publicly offered in any Latin American country, without previous registration of such fund's securities in compliance with the laws of the corresponding jurisdiction. Public offering of any security, including the shares of the Fund, without previous registration at Brazilian Securities and Exchange Commission— CVM is completely prohibited. Some products or services contained in the materials might not be currently provided by the Brazilian and Mexican platforms.

JPMorgan Chase Bank, N.A. (JPMCBNA) (ABN 43 074 112 011/AFS Licence No: 238367) is regulated by the Australian Securities and Investment Commission and the Australian Prudential Regulation

Authority. Material provided by JPMCBNA in Australia is to "wholesale clients" only. For the purposes of this paragraph the term "wholesale client" has the meaning given in section 761G of the Corporations Act 2001 (Cth). Please inform us if you are not a Wholesale Client now or if you cease to be a Wholesale Client at any time in the future.

JPMorgan Chase Bank, N.A. (JPMCBNA) (ABN 43 074 112 011/AFS Licence No: 238367) is regulated by the Australian Securities and Investment Commission and the Australian Prudential Regulation Authority. Material provided by JPMCBNA in Australia is to "wholesale clients" only. For the purposes of this paragraph the term "wholesale client" has the meaning given in section 761G of the Corporations Act 2001 (Cth). Please inform us if you are not a Wholesale Client now or if you cease to be a Wholesale Client at any time in the future.

JPMS is a registered foreign company (overseas) (ARBN 109293610) incorporated in Delaware, U.S.A. Under Australian financial services licensing requirements, carrying on a financial services business in Australia requires a financial service provider, such as J.P. Morgan Securities LLC (JPMS), to hold an Australian Financial Services Licence (AFSL), unless an exemption applies. JPMS is exempt from the requirement to hold an AFSL under the Corporations Act 2001 (Cth) (Act) in respect of financial services it provides to you, and is regulated by the SEC, FINRA and CFTC under U.S. laws, which differ from Australian laws. Material provided by JPMS in Australia is to "wholesale clients" only. The information provided in this material is not intended to be, and must not be, distributed or passed on, directly or indirectly, to any other class of persons in Australia. For the purposes of this paragraph the term "wholesale client" has the meaning given in section 761G of the Act. Please inform us immediately if you are not a Wholesale Client at any time in the future.

This material has not been prepared specifically for Australian investors. It:

- May contain references to dollar amounts which are not Australian dollars;
- May contain financial information which is not prepared in accordance with Australian law or practices;
- May not address risks associated with investment in foreign currency denominated investments; and
- Does not address Australian tax issues.